

Electric - Qmax 32 m³/h - (140 USgpm) - Hmax 14 m (45 ft) Code 8381063976



**Product Data** 

Suction port

Threaded - 2" ISO 228 (BSP)

Delivery port

Threaded - 2" ISO 228 (BSP)

**Qmax** 

32 m<sup>3</sup>/h - 533 l/min (140 USgpm)

Hmax

14 m (45 ft)

Solids

ds handling

17 mm (0.67")

Motor power

1.1 kW - 1.5 HP

Motor type

**IEC** standard

Winding for inverters

Cast iron frame

Motor brand

**WEG W22 Premium** 

Weight

32 kg (70 lb)

Indicative picture of the product

## Close-coupled self-priming centrifugal pump with electric motor

#### **Characteristics**

The J series self-priming centrifugal pumps are used in applications where a rapid priming capacity is required from demanding suction heights combined with the ability to transfer and manage polluted fluids, dirty and abrasives with suspended large diameter solids. The system is based on an inspectable pump casing which also acts as a water tank allowing a first quick priming without auxiliary systems, simplifying management of the system and reducing the time for maintenance. Within the physically permitted suction height limits, J pumps are a more comfortable and reliable solution than submersible pumps and vertical submersed impeller pumps.

#### **Benefits**

1) Rapid self-priming

Without foot valve up to a height of 7.5 m (24.5 ft)

2) High resistance

To abrasive liquids which are turbid and sandy

3) Semi-open impeller

High thickness casting impact resistant

## **Applications**

#### Industry:

clean, dirty, sandy, muddy, neutral, alkaline, acidic liquids; low viscous petroleum products, solvents even if dirty; milk of lime, caustic soda; washing, cooling, recirculation, smoke scrubbing.

#### Treatment:

pumping polluted corrosive wastewater containing sand, mud or solids in suspension; dosing neutralizing liquids; pumping out settled sludge.

#### Naval:

loading and unloading; bilge pumping; washing, firefighting, stripping, sanitary duty and circulation.

#### Agriculture:

surface irrigation; liquid manure oxygenation; transfer and spraying liquid manure or fertilizers; distribution of liquid animal feed; transfer of wine must; washing.

Varisco S.r.l. has certified its Quality, Environment and Safety Management System in accordance with the requirements of the international standard ISO 9001-14001-45001, recognized by the Lloyd Register.



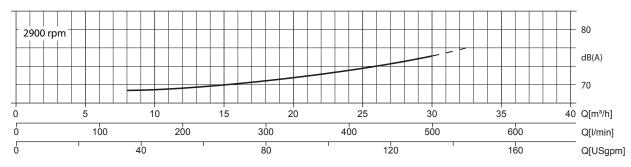
#### PERFORMANCE CURVES

Test according to **UNI EN ISO 9906 standard - level 2B**Test liquid: **clean water, density 1.000 kg/m³**Spherical solids handling: **D.17 mm (0.67")** 

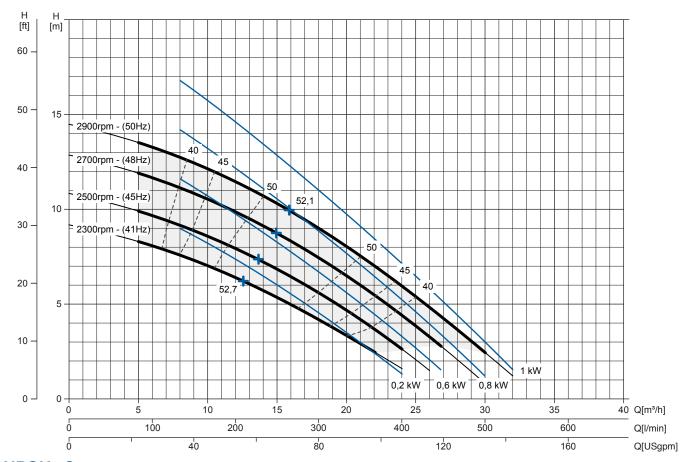
Priming time (2.900 rpm): **26s from 1,5 m (5 ft)** Installed power: **1.1 kW - 1.5 HP (2900 rpm)** 

#### **Noise Curve**

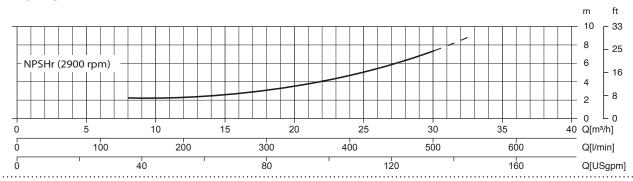
dB(A)=max noise level at 1 m



## **Multiple Speed Curve**



#### **NPSHr Curve**





## **TECHNICAL DATA**

#### **Pump**

Pump model	J 2-100 G30
Qmax [2.900 rpm]	32 m³/h - 533 l/min (140 USgpm)
Hmax [2.900 rpm]	14 m (45 ft)
Suction port	Threaded - 2" ISO 228 (BSP)
Delivery port	Threaded - 2" ISO 228 (BSP)
Impeller type	Semi-open. 3 vanes
Solids handling	17 mm (0.67")
Casing	EN 1561 EN-GJL-200 cast iron
Impeller	EN 1561 EN-GJL-200 cast iron
Non-return valve	Check-valve. NBR
Shaft	C45E EN 10083-2 steel
Mechanical seal	Graphite/Ceramic
Elastomers	NBR
Lubrication	Grease

#### Motor

		· • · · · · · · · · · · · · · · · · · ·	
Mains supply (Three-phase)	220 VD/380 VY ± 5%	230 VD/400 VY ± 10%	240 VD/415 VY ± 5%
Frequency (Nominal speed)		50 Hz ± 3% / 2.900 rpm	
Absorbed current	4.21/2.43 A	4.23/2.43 A	4.06/2.35 A
Starting Current Is/In	6.6	6.8	7.7
Efficiency (100%)	82.7% ( IE3 )	82.7% ( IE3 )	83.4% ( IE3 )
Model		WEG W22 Premium	
Standards		IEC 60034-1	
Construction		Cast iron. TEFC	
Mounting arrangement		IM 2101 B34	
No. poles		2	
Rated power		1.1 kW - 1.5 HP	
Degree of protection		IP55	
Markings		CE. UL. CSA. EAC	
Insulation class/Temperature		F/80°K	
Duty type	Varial	Continuous - S1 ble - suitable for inverter use (30-5	0 Hz)
Temperature sensors		PTC, available as option	

### Arrangement

Model	Close-coupled N
Dimensions	264 x 492.5 x 206 mm (10.41 x 19.39 x 8.09")
Coating	Polyurethane enamel, average thickness of 100 μm
Color	RAL 5010 blue (standard)
Features	Close-coupled with rigid coupling "N"
Height connection	0.16 m (0.50 ft)

#### **Optionals**

Automatic mechanical seal greaser	Cod. 10008316	
Integrated VSD motor inverter	Available by 2021	

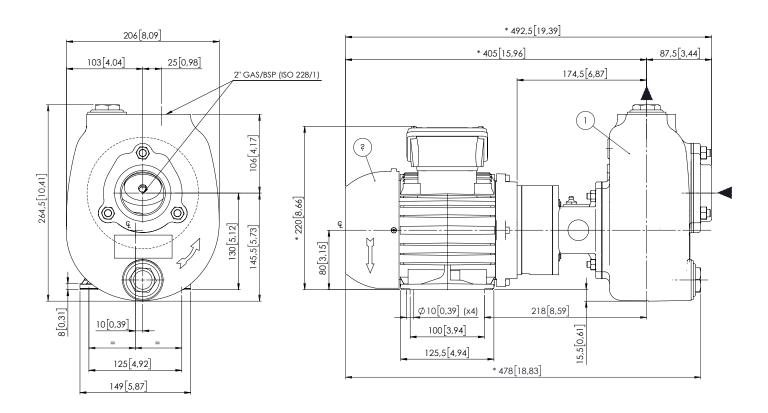
### Weight

Net weight	32 kg (70 lb)
INCL WEIGHT	32 Kg (70 lb)



#### **DIMENSIONS**

mm [in]



#### **PACKAGING DIMENSIONS**

#### **Dimensions**

JE 2-100 G30 NT20 (L x W x H mm) Gross weight (pump + packing) 720 x 270 x 480 + BOX 36 Kg

